

# Short-Term Assessment of Reliability: 2023 Q2 Key Study Assumptions

#### Keith Burrell

Manager, Transmission Studies

#### ESPWG/TPAS

April 25, 2023

#### **STAR Process Information**

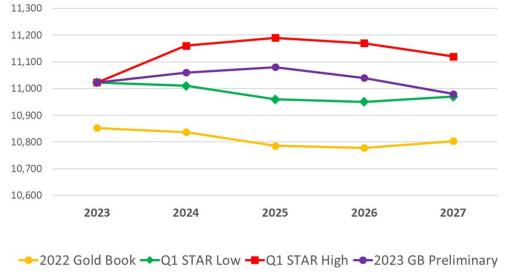
- The NYISO is assessing the reliability of the Bulk Power Transmission Facilities (BPTF)
- The NYISO posted the 2023 Q1 STAR on April 14, 2023
  - This assessment did not identify any Short-Term Reliability Process Needs
- The NYISO plans to post the 2023 Q2 STAR by July 14, 2023
- The 2023 Q3 STAR will commence on July 15, 2023



## Impact of Load Forecast Scenario in Q1 STAR

- In anticipation of increased peak load forecasts in New York City, for informational purposes, the NYISO developed a low and a high forecast scenario that estimates the updated 2023-2027 Zone J summer coincident peak forecast
  - Compared to the 2022 Gold Book, the load forecast scenario increases the forecast between 166 MW (year 2027) to 174 MW (year 2025). Similarly, the high load forecast scenario increases the forecast between 170 MW (year 2023) to 404 MW (year 2025)
- Based on its findings for the New York City transmission security margin, the NYISO anticipates it will identify a need in the Quarter 2 STAR starting in summer 2025
  - For the Q2 STAR, the NYISO has accelerated updating the load forecast and generation assumptions for transmission security margin calculations (typically reflected into the Q3 STAR)

Zone J Coincident Peak Forecast (MW)





# **Study Assumptions**

- The most recent base cases from the Reliability Planning Process are those used for the 2022 Reliability Needs Assessment (RNA)
  - The 2022 RNA Base Case and the inclusion rules application (link <u>here</u>) presented at the April 26, 2022 ESPWG/TPAS are provided at the end of this presentation for reference
  - The 2022 RNA key findings were discussed at the October 3, 2022 TPAS/ESPWG (<u>here</u>) as well as the October 13, 2022 OC (<u>here</u>)
  - The 2022 RNA report is posted on the NYISO website (here)

#### Study Period

• April 15, 2023 (STAR Start Date) through April 15, 2028

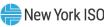


# Updated Study Assumptions for 2023 Q2 STAR



# **Updated Generation Assumptions**

- The changes to generation assumptions compared to the 2023 Quarter 1 STAR include the following:
  - Generator deactivations:
    - No units have completed a generator deactivation notice
  - Generator return-to-service:
    - Albany LFGE (Zone F)
  - Additions:
    - No additions beyond those included in the 2022 RNA Base Case
    - Since the prior STAR, the following units have entered service:
      - North Country ESR (Zone D), February 1, 2023
      - Grissom Solar (Zone F), February 16, 2023
      - Janis Solar (Zone C), February 23, 2023
      - Number 3 Wind (Zone E), March 22, 2023
  - Other:
    - No changes since the prior STAR
- For the purposes of the transmission security margin evaluations the NYISO will be utilizing the 2023 Gold Book Table III-2a (NYISO market generators) list that was provided to stakeholders on April 13<sup>th</sup> (here)
- For the transmission security margin calculations in the Quarter 2 STAR will also utilize the updated NERC EFORd data posted on NERC's website

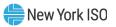


#### **Transmission Assumptions**

- The changes to transmission assumptions compared to the prior STAR include:
  - Existing transmission Outages

				Out-of-Ser	vice Through
From	То	kV	ID	Prior STAR	Current STAR
Moses	Moses	230/115	AT2	3/2023	5/2023
Moses	St. Lawrence	230	L34P	09/2023	11/2023
E. 13th Street	E. 13th Street	345/69	BK17	N/A	12/2023
Cobble NM	Cobble NY	115	BK1	N/A	12/2023
Elm	Elm	230/23	TR3	N/A	12/2023

- Proposed transmission
  - No changes compared to the prior STAR



## **Base Case Load Assumptions**

- For the purposes of the transmission security margin evaluations this study utilizes the final 10-year peak forecasts presented to stakeholders at the April 5, 2023 LFTF/ESPWG (here)
- The list of additional load projects are not changed from the prior STAR
- The load projects included in this STAR are the following:
  - Q0580 WNY STAMP
  - Q0776 Greenidge Load
  - Q0849 Somerset Load
  - Q0580 Cayuga load
  - Q0979 North Country Data Center (load increase)



# **Questions?**



# Changes to Study Assumptions for Q1 2023 STAR: Compared to 2022 RNA Assumptions Included in the Prior STAR



# DEC's Peaker Rule Assumptions

Items shown in blue text reflect status updates since the prior STAR. There are no status updates compared to the prior STAR

				CRIS (N	/IW) (1)	Capability	y (MW) (1)		
Owner/Operator	Station	Zone	Nameplate (MW)	Summer	Winter	Summer	Winter	Status Change Date (2)	STAR Evaluatio or Other Assessment
National Grid	West Babylon 4	К	52.4	49.0	64.0	41.2	63.4	12/12/2020 (R)	Other (6), (7)
National Grid	Glenwood GT 01 (4)	К	16.0	14.6	19.1	13.0	15.3	2/28/2021 (R)	2020 Q3 (7)
Helix Ravenswood, LLC	Ravenswood 11	J	25.0	20.2	25.7	16.1	22.4	12/1/2021 (IIFO)	2022 Q1
Helix Ravenswood, LLC	Ravenswood 01	J	18.6	8.8	11.5	7.7	11.1	1/1/2022 (IIFO)	2022 Q1
Astoria Generating Company, LP.	Gowanus 1-1 through 1-8	J	160.0	138.7	181.1	133.1	182.2	11/1/2022 (R)	2022 Q2
Astoria Generating Company, L.P.	Gowanus 4-1 through 4-8	J	160.0	140.1	182.9	138.8	183.4	11/1/2022 (R)	2022 Q2
Consolidated Edison Co. of NY, Inc.	Hudson Ave 3	J	16.3	16.0	20.9	12.3	15.6	11/1/2022 (R)	2022 Q2
Consolidated Edison Co. of NY, Inc.	Hudson Ave 5	J	16.3	15.1	19.7	15.3	18.6	11/1/2022 (R)	2022 Q2
Central Hudson Gas & Elec. Corp.	Coxsackie GT (8)	G	21.6	21.6	26.0	19.2	24.0	5/1/2023	
Central Hudson Gas & Elec. Corp.	South Cairo (8)	G	21.6	19.8	25.9	18.9	23.0	5/1/2023	
Consolidated Edison Co. of NY, Inc.	74 St. GT 1 & 2	J	37.0	39.1	49.2	39.3	45.2	5/1/2023	2022 Q2
Astoria Generating Company, L.P.	Astoria GT 01	J	16.0	15.7	20.5	13.6	19.0	5/1/2023	2022 Q4
NRG Power Marketing, LLC	Astoria GT 2-1, 2-2, 2-3, 2-4	J	186.0	165.8	204.1	141.6	183.7	5/1/2023	2022 Q2
NRG Power Marketing, LLC	Astoria GT 3-1, 3-2, 3-3, 3-4	J	186.0	170.7	210.0	140.5	182.8	5/1/2023	2022 Q2
NRG Power Marketing, LLC	Astoria GT 4-1, 4-2, 4-3, 4-4	J	186.0	167.9	206.7	138.3	180.3	5/1/2023	2022 Q2
Helix Ravenswood, LLC	Ravenswood 10	J	25.0	21.2	27.0	16.0	22.3	5/1/2023	2022 Q3
National Grid	Glenwood GT 03 (3) (4)	К	55.0	54.7	71.5	44.7	66.5	5/1/2023	
National Grid	Northport GT	к	16.0	13.8	18.0	12.0	15.7	5/1/2023	
National Grid	Port Jefferson GT 01	К	16.0	14.1	18.4	12.6	17.3	5/1/2023	
National Grid	Shoreham 1 (3) (4)	к	52.9	48.9	63.9	44.7	64.6	5/1/2023	
National Grid	Shoreham 2 (3) (4)	к	18.6	18.5	23.5	15.7	20.0	5/1/2023	
Consolidated Edison Co. of NY, Inc.	59 St. GT 1	J	17.1	15.4	20.1	13.1	18.8	5/1/2025	
NRG Power Marketing, LLC	Arthur Kill GT 1	J	20.0	16.5	21.6	12.1	15.1	5/1/2025	
Astoria Generating Company, L.P.	Gowanus 2-1 through 2-8 (5)	J	160.0	152.8	199.6	145.5	186.9	5/1/2025	
Astoria Generating Company, L.P.	Gowanus 3-1 through 3-8 (5)	J	160.0	146.8	191.7	137.4	183.5	5/1/2025	
Astoria Generating Company, L.P.	Narrows 1-1 through 2-8 (5)	J	352.0	309.1	403.6	291.5	382.0	5/1/2025	
. 17	Prior to Sum	mer 2022	112.0	92.6	120.3	78.0	112.2		
	Prior to Sum	mer 2023	1,190.3	1,081.7	1,369.3	956.6	1,264.2		
	Prior to Sum	mer 2025	709.1	640.6	836.6	599.6	786.3		
		Total	2.011.4	1.814.9	2.326.2	1.634.2	2.162.7		

Notes

1. MW values are from the 2022 Load and Capacity Data Report

2. Dates identified by generators in their DEC Peaker Rule compliance plan submittals for transitioning the facility to Retired, Blackstart, or will be out-of-service in the summer ozone season or the date in which the generator entered (or proposed to enter) Retired (R) or Mothball Outage (MO) or the date on which the generator entered ICAP Ineligible Forced Outage (IIFO)

3. Generator changed DEC peaker rule compliance plan as compared to the 2020 RNA and all STARs prior to 2021 Q3

4. Long Island Power Authority (UPA) has submitted notifications to the DEC per part 227-3 of the peaker rule stating that these units are needed for reliability allowing these units to operate until at least May 1, 2025. Due to the future nature of these units being operated only as designated by the operator as an emergency operating procedure the NNISO will continue to plan for these units be unavailable starting May 2023

5. These units have indicated they will be out-of-service during the ozone season (May through September) in their compliance plans in response to the DEC peaker rule.

6. This unit was evaluated in a stand-alone generator deactivation assessment prior to the creation of the Short-Term Reliability Process

7. Unit operating as a load modifier

8. Central Hudson submitted notification to the DEC per part 227-3 of the peaker rule stating these units are needed for reliability. The most recent LTP update from Central Hudson notes the planned retirement of South Cairo and Coxsakie generators in December 2024. https://www.nyiso.com/documents/20142/26630522/Local-Transmission-Plan-2021.pdf/



#### **Units that Have Completed the Generator**

#### **Deactivation Process**

	Plant Name	Zone	Nameplate	CRIS	(MW)	Capabil	ity (MW)	Status	
Owner/ Operator	Plant Name	Zone	(MW)	Summer	Winter	Summer	Winter	Status	Deactivation Date (6)
International Paper Company	Ticonderoga (1)	F	9.0	7.6	7.5	9.5	9.8	1	5/1/2017
	Ravenswood 2-4	J	42.9	39.8	50.6	30.7	41.6	1	4/1/2018
Helix Ravenswood, LLC	Ravenswood 3-1	J	42.9	40.5	51.5	31.9	40.8	1	4/1/2018
Helix Ravenswood, LLC	Ravenswood 3-2	J	42.9	38.1	48.5	29.4	40.3	1	4/1/2018
	Ravenswood 3-4	J	42.9	35.8	45.5	31.2	40.8	1	4/1/2018
Exelon Generation Company LLC	Monroe Livingston	В	2.4	2.4	2.4	2.4	2.4	R	9/1/2019
Innovative Energy Systems, Inc.	Steuben County LF	С	3.2	3.2	3.2	3.2	3.2	R	9/1/2019
Consolidated Edison Co. of NY, Inc	Hudson Ave 4	J	16.3	13.9	18.2	14.0	16.3	R	9/10/2019
New York State Elec. & Gas Corp.	Auburn - State St	С	7.4	5.8	6.2	4.1	7.3	R	10/1/2019
Somerset Operating Company, LLC	Somerset	А	655.1	686.5	686.5	676.4	684.4	R	3/12/2020
Entergy Nuclear Power Marketing, LLC	Indian Point 2	Н	1,299.0	1,026.5	1,026.5	1,011.5	1,029.4	R	4/30/2020
Cayuga Operating Company, LLC	Cayuga 1	С	155.3	154.1	154.1	151.0	152.0	R	6/4/2020
Albany Energy, LLC	Albany LFGE (3)	F	5.6	4.5	4.5	5.6	5.6	1	7/1/2020
Eastern Generation, LLC	Gowanus 1-8 (4)	J	20.0	16.1	21.0	16.0	21.0	1	2/1/2021
Entergy Nuclear Power Marketing, LLC	Indian Point 3	н	1,012.0	1,040.4	1,040.4	1,036.3	1,038.3	R	4/30/2021
Helix Ravenswood, LLC	Ravenswood GT 11 (5)	J	25.0	20.2	25.7	16.1	22.4	1	12/1/2021
Helix Ravenswood, LLC	Ravenswood GT 1 (5)	J	18.6	8.8	11.5	7.7	11.1	1	1/1/2022
Exelon Generation Company LLC	Madison County LF	E	1.6	1.6	1.6	1.6	1.6	1	4/1/2022
Nassau Energy, LLC	Trigen CC	К	55.0	51.6	60.1	38.5	51.0	1	5/24/2022
		Total	3,457.1	3,197.4	3,265.5	3,117.1	3,219.3		

Notes

(1) Part of SCR program

(2) This date is the proposed Generator Deactivation Date stated in the generator deactivation notice.

(3) The Generator Deactivation Assessment for this generator was included in the 2020 Quarter 3 STAR

(4) The Generator Deactivation Assessment for this generator was included in the 2021 Quarter 1 STAR. The 2022 Q2 STAR includes the assessment for the Retirement of this generator.

(5) The Generator Deactivation Assessment for this generator was included in the 2022 Quarter 1 STAR

(6) This table only includes units that have entered into IIFO or have completed the generator deactivation process.

#### West Babylon 4 and Glenwood GT 01 are now load modifiers



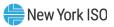
#### **Proposed Generator Deactivations**

Owner/ Operator	Plant Name (1)	Zone	Nameplate	CRIS	(MW)	Capabili	ty (MW)	Status	Deactivation date (2)	STAR Evaluation
Owner/ Operator		Zone	(MW)	Summer	Winter	Summer	Winter	Status		STAR Evaluation
Consolidated Edison Co. of NY, Inc.	74 St. GT 1 & 2	J	37	39.1	49.2	39.3	45.2	R	5/1/2023	2022 Q2
NRG Power Marketing, LLC	Astoria GT 2-1, 2-2, 2-3, 2-4	J	186	165.8	204.1	141.6	183.7	R	5/1/2023	2022 Q2
NRG Power Marketing, LLC	Astoria GT 3-1, 3-2, 3-3, 3-4	J	186	170.7	210.0	140.5	182.8	R	5/1/2023	2022 Q2
NRG Power Marketing, LLC	Astoria GT 4-1, 4-2, 4-3, 4-4	J	186	167.9	206.7	138.3	180.3	R	5/1/2023	2022 Q2
Helix Ravenswood, LLC	Ravenswood 10	J	25	21.2	27.0	16.0	22.3	R	5/1/2023	2022 Q3
Eastern Generation, LLC	Astoria GT 01	J	16	15.7	20.5	13.6	19.0	R	5/1/2023	2022 Q4
		Total	636	580.4	717.5	489.3	633.3			

Notes

(1) This table includes units that have proposed to Retire or enter Mothball Outage and have a completed generator deactivation notice but have yet to complete the generator deactivation process. (2) Date in which the generator proposed Retire (R) or enter Mothball Outage (MO)

• Sithe Batavia, Allegheny Cogen, and Sithe Sterling have withdrawn their generator deactivation notices

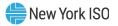


### Existing Transmission Facilities Modeled Out-of-Service

				Out-of-Ser	vice Through
From	То	kV	ID	Prior STAR	Current STAR
Marion	Farragut	345	B3402	Long	-Term
Marion	Farragut	345	C3403	Long	-Term
Plattsburg (1)	Plattsburg	230/115	AT1	12/2022	4/2023
Moses	Moses	230/115	AT2	3/2023	5/2023
Moses	St. Lawrence	230	L34P	N/A	09/2023
Sprain Brook	East Garden City	345	Y49	10/1/2022 thr	ough 5/31/2023
Stolle Rd	Stolle Rd	115	T11-52	N/A	12/2023
E. 13th Street	E. 13th Street	345/69	BK17	N/A	12/2023
Cobble NM	Cobble NY	115	BK1	N/A	12/2023
Elm	Elm	230/23	TR3	N/A	12/2023

Notes

(1) A spare transformer is placed in-service during the outage



# **Con Edison Series Reactor Assumptions**

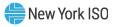
- The table below presents the Con Edison series reactor assumptions
- No changes to assumptions compared to the prior STAR or 2022 RNA Base Case

Ter	minals	ID	kV	Prior to Summer 2023	Starting Summer 2023
Dunwoodie	Mott Haven	71	345	By-Passed	In-Service
Dunwoodie	Mott Haven	72	345	By-Passed	In-Service
Sprainbrook	W. 49th Street	M51	345	By-Passed	In-Service
Sprainbrook	W. 49th Street	M52	345	By-Passed	In-Service
Farragut	Gowanus	41	345	In-Service	By-Passed
Farragut	Gowanus	42	345	In-Service	By-Passed
Sprainbrook	East Garden City	Y49	345	In-Service	By-Passed



## Changes to Planned Transmission Assumptions

- Changes to firm projects in the Transmission Owners' local transmission plans are captured in Section VII of the 2022 Load and Capacity Data Report (here)
- A document containing the firm transmission plans (from the 2022 Load and Capacity Data Report Section VII) included in the prior STAR and 2022 RNA is provided as a reference for this presentation



## Changes to Planned Transmission Assumptions

 Updates to local transmission plans that are not included in the 2022 Load and Capacity Data Report but that have been included in prior STARs are listed below:

From Bus	To Bus	ID	Voltage (kV)	Project Description	Planned In-Service Date
Lockport	Mortimer	103/104	115	Reconductor/Reconfigure 4 spans of Lockport/Mortimer 103/104	8/2022
Lockport	Lockport	R264	115	Install R264 at Lockport for Line 108 and operate as alternate breaker for Line 108 at Lockport	1/2023



The following slides are from the 2022 RNA Base **Case and the Inclusion Rules Application and are** included for reference



## 2022-2023 RPP Background

- The 2022 Reliability Planning Process (RPP) starts with the 2022 Reliability Needs Assessment (2022 RNA) followed by the 2023-2032 Comprehensive System Plan (CRP)
  - 2022 RNA Study Period: year 4 = 2026 through year 10 = 2032
  - Note: year 1 through year 5 are assessed quarterly in the Short-Term Reliability Process (STRP)
- The RPP is part of the Comprehensive System Planning Process and is performed pursuant to the Attachment Y of the NYISO OATT; see Section 31.2.
  - Additional implementation details, including recently updated RNA Base Case inclusion rules, are captured in the RPP Manual
- 2022 RNA will be based on the information from the Gold Book 2022, the 2022 FERC 715 filing (power flow cases and auxiliary files), historical data, and market participant data
- Reliability evaluations on the 2022 RNA Base Case: transmission security and resource adequacy
  - NERC, NPCC, NYSRC Reliability Rules application on the Bulk Power Transmission Facilities (BPTFs)



#### **2022 RNA Base Case Development Background**

- Based on the RNA Base Case, the NYISO identifies Reliability Needs of the New York State Bulk Power Transmission Facilities (BPTFs) in accordance with applicable Reliability Criteria (*i.e.*, NERC, NPCC, and NYSRC)
- 2022 RNA Base Case:
  - For the transmission security evaluations, the NYISO uses the 2022 FERC Form 715 filing and the information from the 2022 Gold Book as a starting point for developing the base case system models with the application of the inclusion rules.
  - For the resource adequacy evaluation, the models are developed starting with prior resource adequacy models, and are updated with information from the 2022 Gold Book and historical data, with the application of the inclusion rules. Information on modeling of neighboring systems is based on the input received from the NPCC CP-8 working group.
- The inclusion rules reside in the Reliability Planning Process Manual [link], and are used as guidelines to determine what proposed projects will be included in the RNA Base Case, and also how to treat generator deactivations



# **2022 RNA: Inclusion Rules Application**

- Proposed generation and transmission to be included:
  - next slide contains a list of projects
- Generation deactivations: all plant deactivations listed in the 2022 Gold Book Section IV -3, -4, -5 will be out of service
- The peakers listed in the 2022 Gold Book Table IV-6 will be modeled with a status reflecting their latest compliance plans the owners filed with DEC under the Peaker Rule
  - List in this presentation
- Proposed Local Transmission Owner Plans (LTP) to be included:
  - All BPTF LTPs listed in the 2022 GB Section VII as firm, with consideration for the in-service date
  - All non-BPTF LTPs listed by the Transmission Owner as firm
- Existing transmission facilities modeled out-of-service include:
  - Con Edison's B3402 and C3403 345 kV cables for the entire study period



#### Proposed Projects Inclusion: Regulated Transmission

NYISO Interconnection Queue #	ProjectName/(Owner)	SummerPeak MW	POI	Zone	Туре	Queue COD or I/S	In terconnection Status / Class Year	Reliability Base Case Inclusion Status
0545A	Empire State Line (NextEra)	n/a	Dysinger - Stolle 345kV	А	Transmission	06/2022	TIP Facility Study and Interconnection Agreement completed (Western NY PPTPP)	2018-2019 RPP
0543	Segment B Knickerbocker-Pleasant Valley 345 kV (National Grid, NY Transco, O&R, ConEdison)	n/a	Greenbush - Pleasant Valley 345kV	F,G	Transmission		TIP Facility Study and Interconnector Agreement completed (AC PPTPP)	
0556	Segment A Double Circuit (LS Power, National Grid, NYPA)	n/a	Edic - New Scotland 345kV	E, F	Transmission	12/2023	TIP Facility Study and Interconnection Agreement completed (AC PPTPP)	2020-2021 RPP
0430	Cedar Rapids Transmission Upgrade (HQ Energy Services US)	+80	Dennison - Alcoa 115kV	D	Transmission	I/S	CY2017	
0631	NS Power Express (CHPE LLC)	1000	Hertel 735kV (Quebec)-Astoria Annex 345kV		DC	12/2025	CV21 in prograss	2022 RNA
0887	CH Uprate (CHPE LLC)	250	(NYC)		Transmission	12/2025	CY21 in progress	2022 RNA
1125	Northern New York Priority Transmission Project (NNYPTP) (NYPA, National Grid)	n/a	Moses/Adirondack/Porter Path	D, E	Transmission	12/2025	TIP Facility Study in progress	2022 RNA

Note: brown color shows projects added since the April 1 TPAS/ESPWG presentation



#### **Proposed Projects Inclusion: Large Generation**

Project Category	NYISO Interconnection Queue#	ProjectName/(Owner)	SummerPeak MW	POI	Zone	Туре	Queue CODor I/S		R e liability Base Case In clusion Starting With
Large Gens	678	Calverton Solar Energy Center (LI Solar Generation, LLC)	22.9	Edwards Substation 138kV	К	S	Jun-22	CY2019	2020- 2021 RPP
	422	Eight Point Wind Enery Center (NextEra Energy Resources, LLC)	101.8	Bennett 115kV	В	w	Sep-22	CY2017	2020- 2021 RPP
	505	Ball Hill Wind (Ball Hill Wind Energy, LLC)	100.0	Dunkirk - Gardenville 230kV	А	W	Nov-22	CY2017	2020- 2021 RPP
	396	Baron Winds (Baron Winds, LLC)	238.4	Hillside - Meyer 230kV	С	W	Dec-23	CY2017	2020- 2021 RPP
	531	Number 3 Wind Energy (Invenergy Wind Development LLC)	103.9	Taylorville - Boonville 115kV	E	w	0ct-22	CY2019	2021 Q3 STAR
	758	Independence GS1 to GS4 {Dynegy Marketing and Trade, LLC)	+9	Scriba 345 kV	С	Gas	I/S	CY21 in progress - ERIS only	2022 RNA
	579	Bluestone Wind (Bluestone Wind, LLC)	111.8	Afton - Stilesville 115kV	Е	W	0ct-22	CY2019	2022 RNA
	721	Excelsior Energy Center (Excelsior Energy Center, LLC)	280.0	N. Rochester - Niagara 345 kV	A	S	Nov-22	CY2019	2022 RNA
	618	High River Solar (High River Energy Center, LLC)	90.0	Inghams - Rotterdam 115kV	F	S	Nov-22	CY2019	2022 RNA
	619	East Point Solar (East Point Energy Center, LLC)	50.0	Cobleskill - Marshville 69kV	F	S	Nov-22	CY2019	2022 RNA
	612	South Fork Wind Farm (South Fork Wind, LLC)	96.0	East Hampton 69kV	К	OSW	Aug-23	CY2019	2022 RNA
	695	South Fork Wind Farm II (South Fork Wind, LLC)	40.0	East Hampton 69kV	К	OSW	Aug-23	CY2019	2022 RNA
	637	Flint Mine Solar (Flint Mine Solar LLC)	100.0	LaFarge - Pleasant Valley 115kV, Feura Bush - North Catskill 115kV	G	S	Sep-23	CY2019	2022 RNA
	720	Trelina Solar Energy Center (Trelina Solar Energy Center, LLC)	80.0	Border City - Station 168 115 KV	С	S	Nov-23	CY2019	2022 RNA
	617	Watkins Glen Solar Watkins Glen Energy Center, LLC	50.0	Bath - Montour Falls 115kV	С	S	Nov-23	CY2019	2022 RNA
	495	Mohawk Solar (Mohawk Solar LLC)	90.5	St. Johnsville - Marshville 115kV	F	W	Nov-24	CY2019	2022 RNA

*Note*: all of the proposed Large Gens in this table have both Capacity Resource Interconnection Service (CRIS) and Energy Resource Interconnection Service (ERIS), unless otherwise noted



©COPYRIGHT NYISO 2023. ALL RIGHTS RESERVED

#### **Proposed Projects Inclusion: Small Generation**

NYISO Interconnection Queue#	ProjectName/(Owner)	Summer Peak MW	POI	Zone	Туре	Queue COD or I/S	InterconnectionStatus/ ClassYear	Reliability Base Case Inclusion Status
572	Greene County 1 (Hecate Energy Greene 1 LLC)	20	Coxsackie - North Catskill 69kV	G	S	01/2023	IA Executed*	2021 Q3 STAR
573	Greene County 2 (Hecate Energy Greene 2 LLC)	10	Coxsackie Substation 13.8kV	G	S	03/2023	IA Executed*	2021 Q3 STAR
768	Janis Solar (Janis Solar, LLC)	20	Willet 34.5kV	с	S	04/2022	IA Executed*	2021 Q3 STAR
775	Puckett Solar (Puckett Solar, LLC)	20	Chenango Forks Substation 34.5kV	Е	S	04/2022	IA Executed*	2021 Q3 STAR
670	Skyline Solar (SunEast Skyline Solar LLC)	20	Campus Rd - Clinton 46kV	Е	S	04/2022	IA Executed*	2021 Q3 STAR
584	Dog Corners Solar (SED NY Holdings LLC)	20	Aurora Substation 34.5kV	С	S	05/2022	IA Executed*	2021 Q3 STAR
592	Niagara Solar (Duke Energy Renewables Solar, LLC)	20	Bennington 34.5kV Substation	в	S	05/2023	IA Executed	2021 Q3 STAR
590	Scipio Solar (Duke Energy Renewables Solar, LLC)	18	Scipio 34.5kV Substation	с	S	05/2023	IA Executed	2021 Q3 STAR
682	Grissom Solar (Grissom Solar, LLC)	20	Ephratah - Florida 115kV	F	S	06/2022	IA Executed*	2021 Q3 STAR
748	Regan Solar (Regan Solar, LLC)	20	Market Hill - Johnstown 69kV	F	S	06/2022	IA Executed*	2021 Q3 STAR
545	Sky High Solar (Sky High Solar, LLC)	20	Tilden -Tully Center 115kV	С	S	06/2023	IA Executed*	2021 Q3 STAR
586	Watkins Road Solar (SED NY Holdings LLC)	20	Watkins Rd - Ilion 115kV	Е	S	06/2023	IA Executed*	2021 Q3 STAR

 Note: the proposed Small Gens have Energy Resource Interconnection Service (ERIS) rights; those labeled with a "\*" also have Capacity Resource Interconnection Service (CRIS) rights

New York ISO

#### **Proposed Projects Inclusion: Small Generation (cont.)**

NYISO Interconnectior Queue#	Project Name/(Owner)	Summer Peak MW	POI	Zone	Туре	Queue CODor I/S	Interconnection Status/ Class Year	Reliability BaseCase Inclusion Status
735	ELP Stillwater Solar (ELP Stillwater Solar LLC)	20	Luther Forest - Mohican 115kV	F	s	09/2022	IA Executed	
666	Martin Solar (Martin Solar LLC)	20	Arcade - Five Mile 115kV	A	s	10/2022	IA Executed*	
667	Bakerstand Solar (Bakerstand Solar LLC)	20	Machias - Maplehurst 34.5kV	A	S	10/2022	IA Executed*	
565	Tayandenega Solar (Tayandenega Solar, LLC)	20	St. Johnsville - Inghams 115kV	F	S	10/2022	IA Executed*	
570	Albany County 1 (Hecate Energy Albany 1 LLC)	20	Long Lane - Lafarge 115kV	F	S	12/2022	IA Executed*	2021 03
598	Albany County 2 (Hecate Energy Albany 2 LLC)	20	Long Lane - Lafarge 115kV	F	S	12/2022	IA Executed*	STAR
638	Pattersonville (Pattersonville Solar Facility, LLC)	20	Rotterdam - Meco 115kV	F	S	12/2022	IA Executed*	
730	Darby Solar (Darby Solar, LLC)	20	Mohican - Schaghticoke 115kV	F	S	12/2022	IA Executed*	
564	Rock District Solar (Rock District Solar, LLC)	20	Sharon - Cobleskill 69kV	F	S	12/2022	IA Executed*	
731	Branscomb Solar (Branscomb Solar, LLC)	20	Battenkill - Eastover 115kV	F	S	I/S	IA Executed*	
759	KCE NY6	20	Gardenville - Bethlehem Steel Wind 115kV	A	ES	04/2022	IA Executed*	
734	Ticonderoga Solar (ELP Ticonderoga Solar LLC)	20	ELP Ticonderoga Solar LLC	F	S	8/1/2022	IA Executed*	
848	Fairway Solar (SunEast Fairway Solar LLC.)	20	McIntyre - Colton 115kV	Е	S	10/1/202 3	IA Executed	1
855	NY13 Solar (Bald Mountain Solar LLC)	20	Mohican - Schaghticoke 115kV	F	S	11/1/202 3	IA Executed	2022 RNA
769	North County Energy Storage (New York Power Authority)	20	Willis 115kV	D	ES	03/2022	IA Executed	
807	Hilltop Solar (SunEast Hilltop Solar LLC)	20	Eastover - Schaghticoke 115kV	E	S	07/2023	IA Executed	
581	Hills Solar (SunEast Hills Solar LLC)	20	Fairfield - Inghams 115kV	E	S	08/2023	IA Executed	

Note: the proposed Small Gens have ERIS rights; those labeled with a "\*" also have CRIS rights



# DEC's Peaker Rule Impacts on the 2022 RNA Base Case



© COPYRIGHT NYISO 2023. ALL RIGHTS RESERVED.

#### **DEC Peaker Rule Background**

- New York State Department of Environmental Conservation (DEC) adopted a regulation to limit nitrogen oxides (NOx) emissions from simple-cycle combustion turbines ("Peaking Units") (referred to as the "Peaker Rule")
- The Peaker Rule required all impacted plant owners to file compliance plans by March 2, 2020
- NYISO has been considering generators' compliance plans in the development of the 2020 Reliability Needs Assessment Base Case, and will continue to consider and update the assumptions for the 2022 RNA Base Cases



#### **Status Changes Due to DEC Peaker Rule**

				CRIS (I	VIW) (1)	Capability	(MW) (1)		STAR
Owner/Operator	Station	Zone	Nameplate (MW)	Summer	Winter	Summer	Winter	Status Change Date (2)	Evaluation or Other Assessment
National Grid	West Babylon 4	К	52.4	49.0	64.0	41.2	63.0	12/12/2020 (R)	Other (6)
Astoria Generating Company, L.P.	Gowanus 1-8	J	20.0	16.1	21.0	16.0	21.0	2/1/2021 (IIFO)	2021 Q1/2022 Q2 (5)
National Grid	Glenwood GT 01 (4)	К	16.0	14.6	19.1	13.0	15.3	2/28/2021(R)	2020 Q3
Helix Ravenswood, LLC	Ravenswood 11	J	25.0	20.2	25.7	16.1	22.4	12/1/2021 (IIFO)	2022 Q1
Helix Ravenswood, LLC	Ravenswood 01	J	18.6	8.8	11.5	7.7	11.1	1/1/2022 (IIFO)	2022 Q1
Astoria Generating Company, L.P.	Gowanus 1-1 through 1-7	J	140.0	122.6	160.1	117.1	161.2	11/1/2022 (R)	2022 Q2
Astoria Generating Company, L.P.	Gowanus 4-1 through 4-8	J	160.0	140.1	182.9	138.8	183.4	11/1/2022 (R)	2022 Q2
Central Hudson Gas & Elec. Corp.	Coxsackie GT	G	21.6	21.6	26.0	19.2	24.0	5/1/2023	
Central Hudson Gas & Elec. Corp.	South Cairo	G	21.6	19.8	25.9	18.9	23.0	5/1/2023	
Consolidated Edison Co. of NY, Inc.	74 St. GT 1 & 2	J	37.0	39.1	49.2	39.3	45.2	5/1/2023	2022 Q2
Astoria Generating Company, L.P.	Astoria GT 01	J	16.0	15.7	20.5	13.6	19.0	5/1/2023	
NRG Power Marketing, LLC	Astoria GT 2-1, 2-2, 2-3, 2-4	J	186.0	165.8	204.1	141.6	183.7	5/1/2023 (R)	2022 Q2
NRG Power Marketing, LLC	Astoria GT 3-1, 3-2, 3-3, 3-4	J	186.0	170.7	210.0	140.5	182.8	5/1/2023 (R)	2022 Q2
NRG Power Marketing, LLC	Astoria GT 4-1, 4-2, 4-3, 4-4	J	186.0	167.9	206.7	138.3	180.3	5/1/2023 (R)	2022 Q2

#### Notes

1. MW values are from the draft 2022 Load and Capacity Data Report

2. Unless otherwise noted, these dates are those identified by generators in their DEC Peaker Rule compliance plan submittals for transitioning the facility to Retired, Blackstart, or will be outof-service in the summer ozone season or the date in which the generator entered (or proposed to enter in their Generator Deactivation Notice) Retired (R) or Mothball Outage (MO) or the date on which the generator entered ICAP Ineligible Forced Outage (IIFO)

3. Long Island Power Authority (LIPA) has submitted notifications to the DEC per part 227-3 of the peaker rule stating that these units are needed for reliability allowing these units to operate until at least May 1, 2025. Due to the future nature of these units being operated only as designated by the operator as an emergency operating procedure the NYISO will continue to plan for these units be unavailable starting May 2023

4. These units have indicated they will be out-of-service during the ozone season (May through September) in their compliance plans in response to the DEC peaker rule.

5. The IIFO status for this unit was evaluated in the 2021 Q1 STAR. The proposed Retirement for this unit will be evaluated in the 2022 Q2 STAR.

6. This unit was evaluated in a stand-alone generator deactivation assessment prior to the creation of the Short-Term Reliability Process

#### **Status Changes Due to DEC Peaker Rule**

Owner/Operator		Zone	Nameplate (MW)	CRIS (MW) (1)		Capability	(MW) (1)		STAR
	Station			Summer	Winter	Summer	Winter	Status Change Date (2)	Evaluation or Other Assessment
Consolidated Edison Co. of NY, Inc.	Hudson Ave 3	J	16.3	16.0	20.9	12.3	15.6	5/1/2023	2022 Q2
Consolidated Edison Co. of NY, Inc.	Hudson Ave 5	J	16.3	15.1	19.7	15.3	18.6	5/1/2023	2022 Q2
Helix Ravenswood, LLC	Ravenswood 10	J	25.0	21.2	27.0	16.0	22.3	5/1/2023	
National Grid	Glenwood GT 03 (3)	К	55.0	54.7	71.5	44.7	66.5	5/1/2023	
National Grid	Northport GT	К	16.0	13.8	18.0	12.0	15.7	5/1/2023	
National Grid	Port Jefferson GT 01	к	16.0	14.1	18.4	12.6	17.3	5/1/2023	
National Grid	Shoreham 1 (3)	К	52.9	48.9	63.9	44.7	64.6	5/1/2023	
National Grid	Shoreham 2 (3)	К	18.6	18.5	23.5	15.7	20.0	5/1/2023	
Consolidated Edison Co. of NY, Inc.	59 St. GT 1	J	17.1	15.4	20.1	13.1	18.8	5/1/2025	
NRG Power Marketing, LLC	Arthur Kill GT 1	J	20.0	16.5	21.6	12.1	15.1	5/1/2025	
Astoria Generating Company, L.P.	Gowanus 2-1 through 2-8 (4)	J	160.0	152.8	199.6	145.5	186.9	5/1/2025	
Astoria Generating Company, L.P.	Gowanus 3-1 through 3-8 (4)	J	160.0	146.8	191.7	137.4	183.5	5/1/2025	
Astoria Generating Company, L.P.	Narrows 1-1 through 2-8 (4)	J	352.0	309.1	403.6	291.5	382.0	5/1/2025	
	Prior to Ma	2023	432.0	371.4	484.3	349.9	477.4		
	2023 Total		870.3	802.9	1,005.3	684.7	898.6	]	
	2025 Total		709.1	640.6	41.7	599.6	33.9	]	
otes	Total		2,011.4	1,814.9	1,531.3	1,634.2	1,409.9	]	

No

1. MW values are from the draft 2022 Load and Capacity Data Report

2. Unless otherwise noted, these dates are those identified by generators in their DEC Peaker Rule compliance plan submittals for transitioning the facility to Retired, Blackstart, or will be outof-service in the summer ozone season or the date in which the generator entered (or proposed to enter in their Generator Deactivation Notice) Retired (R) or Mothball Outage (MO) or the date on which the generator entered ICAP Ineligible Forced Outage (IIFO)

3. Long Island Power Authority (LIPA) has submitted notifications to the DEC per part 227-3 of the peaker rule stating that these units are needed for reliability allowing these units to operate until at least May 1, 2025. Due to the future nature of these units being operated only as designated by the operator as an emergency operating procedure the NYISO will continue to plan for these units be unavailable starting May 2023

4. These units have indicated they will be out-of-service during the ozone season (May through September) in their compliance plans in response to the DEC peaker rule.

5. The IIFO status for this unit was evaluated in the 2021 Q1 STAR. The proposed Retirement for this unit will be evaluated in the 2022 Q2 STAR.

6. This unit was evaluated in a stand-alone generator deactivation assessment prior to the creation of the Short-Term Reliability Process

Other Proposed Deactivations



© COPYRIGHT NYISO 2023. ALL RIGHTS RESERVED.

# Does not include status changes due to DEC Peaker Rule

Owner / Operator	Diant Nama	Zone	PTID	Nameplate	CRIS (MW)		Capability (MW)			Deactivation date	
Owner/ Operator	Plant Name			(MW)	Summer	Winter	Summer	Winter	Status	Deactivation date	
Seneca Power Partners. L.P.	Allegheny Cogen (1)	В	23514	67	62.9	82.2	62.0	62.7	R	05/02/2022	
Seneca Power Partners. L.P.	Sithe Batavia (1)	В	24024	67.3	57.1	71.7	48.7	59.0	R	05/02/2022	
Seneca Power Partners. L.P.	Sithe Sterling (1)	В	23777	65.3	57.4	72.1	49.2	61.9	R	05/02/2022	
ENGIE Energy Marketing NA, Inc.	Nassau Energy Corporation (2)	K	323695	55	51.6	60.1	38.5	51.0	R	03/31/2022	
Exelon Generation Company, LLC.	Madison County LF (2)	E	323628	1.6	1.6	1.6	1.6	1.6	IIFO	04/01/2022	
			Total	256.2	230.6	287.7	200	236.2			

Notes

(1) This deactivation is assessed in the 2022 Quarter 1 Short-Term Assessment of Reliability

(2) This deactivation is assessed in the 2022 Quarter 2 Short-Term Assessment of Reliability



### **Our Mission & Vision**

 $\checkmark$ 

#### **Mission**

Ensure power system reliability and competitive markets for New York in a clean energy future



#### Vision

Working together with stakeholders to build the cleanest, most reliable electric system in the nation

